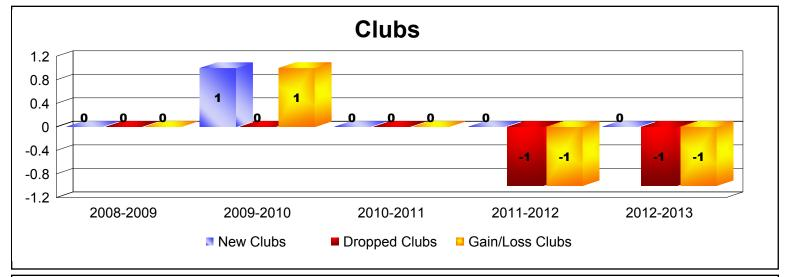
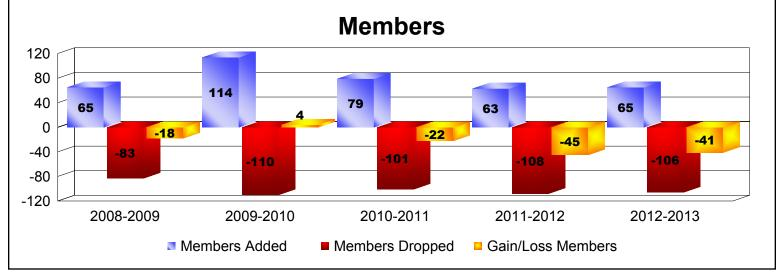
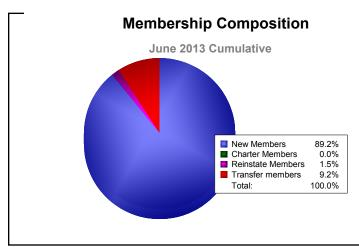
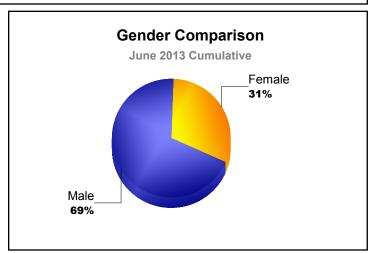
Year	New Clubs	Dropped Clubs	Gain/ Loss Clubs	New Members	Charter Members	Reinstate Members	Transfer Members	Total Member Added	Total Members Dropped	Gain/ Loss Members
2008-2009	0	0	0	56	0	2	7	65	-83	-18
2009-2010	1	0	1	72	20	4	18	114	-110	4
2010-2011	0	0	0	68	5	4	2	79	-101	-22
2011-2012	0	-1	-1	53	0	4	6	63	-108	-45
2012-2013	0	-1	-1	58	0	1	6	65	-106	-41
Average	0	0	0	61	5	3	8	77	-102	-24









MBR0065 Page 1 of 2 9/12/2013 11:16:54AM

District 105BS WALES

As of June 2013 Cumulative

Year	New Clubs	Dropped Clubs	Gain/ Loss Clubs	New Members	Charter Members	Reinstate Members	Transfer Members	Total Member Added	Total Members Dropped	Gain/ Loss Members
2008-2009	0	-1	-1	22	0	1	7	30	-42	-12
2009-2010	0	0	0	25	0	0	3	28	-36	-8
2010-2011	0	-1	-1	23	0	0	4	27	-38	-11
2011-2012	0	0	0	11	0	1	2	14	-50	-36
2012-2013	0	0	0	18	0	1	3	22	-40	-18
Average	0	0	0	20	0	1	4	24	-41	-17

